

THERMOSTATIC GOLD TOUCH PANEL CONTROLLED RECESSED CEILING MOUNT GOLD LED MUSICAL RAINFALL WATERFALL SHOWER SYSTEM WITH JETTED BODY SPRAYS AND HANDHELD SHOWER SPECIFICATIONS



Shower Head

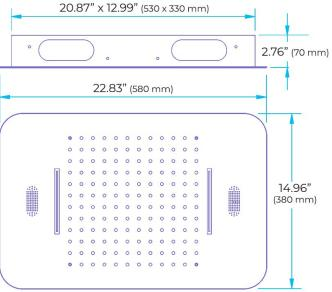
Shower Panel /Hose Material: 304 Stainless Steel Showerheads Install: Embedded Ceiling Mounted

Concealed Mixer Install: Wall-Mounted

LED Shower Head Functions: Rainfall. Waterfall

Water Pressure: 0.3 MPA Water Flow: 16L/min~28L/min Shower Accessories Material: Brass LED Light: Need to Connect Power

Shower Hose Length: 1.5M AC: 100-265V 50/60Hz Music: Need Bluetooth



Product shown is only for installation display purpose 304 Stainless Steel




Water Pressure: 0.3-0.5MPA Shower Flow Rate: 16-28L/min

M Auto mode setting **AUTO MODE** Total 11 Auto mode Set the speed of color change, fast/slow unit:mm

Touch Panel Control

Turn On/Off Control

MANUAL MODE

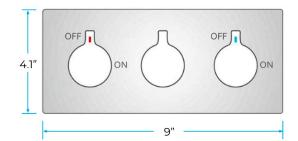



All dimensions and specifications are nominal and may vary. Use actual products for accuracy in critical situations.



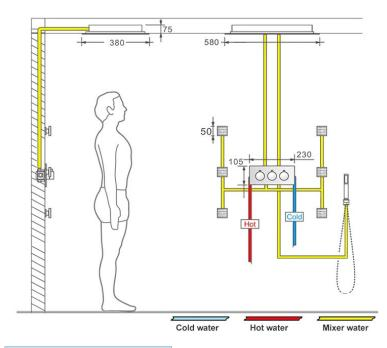
Fontana Showers®

Shower Mixer

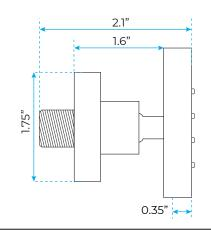


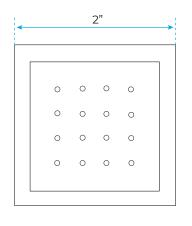


Shower Mixer Connections

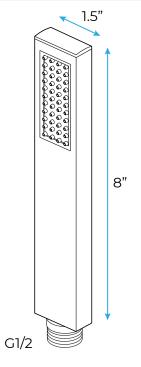


Body Jet





Hand Shower



Flow Rate: 2.0 GPM / 7.6 LPM

Thread Interface Size: G 1/2 Inch

Type: Fixed Rotatable Type

Installation Type: Wall Mounted

Material: Brass

Feature: Can rotate 360 degrees

Flow Rate: 1.5 GPM / 5.7 LPM (each Bodyspray)

